INTEGRATO Z



Particularly suitable for wall units with weight-bearing bottoms.

A \emptyset 8mm through hole in the furniture bottom allows the adjustment of the independent glide by using a S6 mm allen wrench or both cross and blade screwdriver.

Materials: Zinc alloy and Engineering Plastic.

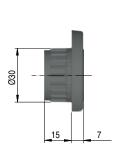
Capacity Loading: 175 Kg each

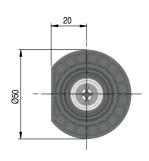
Tested according to Italian CATAS Institute requirements.

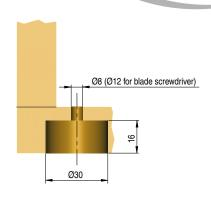
Part. no	Finish
30108010EA	black



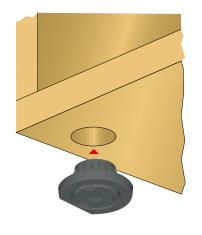
DRILLING PLAN

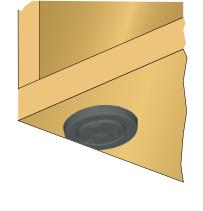




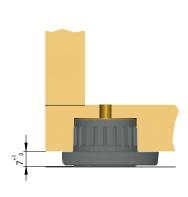


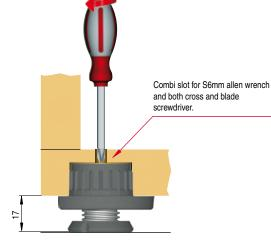
APPLICATION & ADJUSTMENT

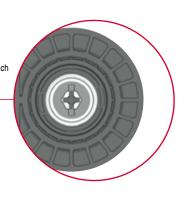












Adjustment from 7 to 17mm